



PLEASE NOTE

Meetings are returning to the first Thursdays of the month. Located at the OTB Phoenix Sports Restaurant. We have our own room to eat and have our meetings. Meetings start 7:00 — please come earlier if you'd like to eat so we can start the meetings on time. Nov, Feb & March we'll meet on Sundays at 1:00. Meeting at 1:00, come earlier to eat.

ACTIVITIES

Mike, owner of the OTB has agreed that we can hold our regular Thursday evening meetings the first Thursday of each month.

As mentioned in the letter I E mailed to everyone in the club I will no longer be trying to plan events or activities. If at any time anyone has an event or activity you'd like to present to the club, please feel free to plan it. Send the info to Tim or Rita and it'll be printed in the Fan.

Call Tim or Rita at 689-3366 or E mail Tim at N2VZD@aol or ritac44@aol.com

If you know of shows that may be of interest for our members to attend let us know so we can pass them on. Since there's little interest in doing activities as a club I'll put the shows on the activity list so anyone interested in going will be aware of what's out there. Be sure to send us the info. Thanks.



2011 CNYCC OFFICERS



Kitchen Corner

Sunshine Salad

³/₄ lb mixed baby greens
1 pint fresh , washed, hulled & sliced strawberries
2 oranges, peeled & sliced
1 (8oz) bottle Italian dressing
¹/₂ small onion, finely chopped
¹/₂ c crumbled blue cheese

Combine greens, berries & oranges. In a small bowl combine remaining ingredients except blue cheese. Mix well and add to greens. Toss and sprinkle with blue cheese.

Corn Dog Muffins

1 (8 ¹/₂ oz) pkg cornbread mix
¹/₂ c brown sugar
¹/₂ c butter, melted & slightly cooled
2 eggs, beaten
1 c milk
¹/₂ c shredded cheddar cheese
4 hot dogs, cut into small pieces
mustard & catsup for garnish

In a bowl combine dry corn bread mix, brown sugar, butter, eggs & milk; mix well. Fold in cheese & hot dogs. Fill greased muffin cups about ³/₄ full. Bake at 375 for 15 to 20 mins, until golden. Serve warm with mustard & catsup.

Strawberry Rhubarb Pie

qt strawberries, washed, hulled & quartered
 c sugar
 (15 oz) pkg refrigerated pie crusts, room temp
 c cubed fresh rhubarb
 1/3 c flour
 Tbl butter, melted

Preheat to 425. Combine berries & sugar, mix well until sugar dissolves. Unfold 1 crust and put in 9" deep dish pie plate. Add rhubarb, flour & butter to strawberries. Mix well and put into pie crust. Make cut outs into top crust for decorative crust and put on top. Pinch together and trim edges to seal. Bake 30 to 35 mins. Cool slightly before serving



President Phil Domser 315-732-1262 E-mail - pdomser1@yahoo.com

Vice President

POSITION NEEDS TO BE FILLED

Secretary

POSITION NEEDS TO BE FILLED



Treasurer Kevin Fear 315-492-9553 E-mail - monza64@aol.com



Membership Gloria Fear 315-492-9553 E-mail - globug39@aol.com



Editors/ Events Tim and Rita Colson 315-689-3366 E-mail N2VZD@aol.com or ritac44@aol.com



Web Master Jim Smith pjsmith264@windstream.net







TIM'S TECH TIME AND RAMBLIN'S

Greetings from "The Little Corvair Shop in Memphis NY". .Some months I have a hard time getting inspired to get this column together. Then I get rolling and run out of space! Sorry I am slow at it, but I am very busy here wondering when I can "retire"

Seeing as we get very little or no input from members for the newsletter, I MAY not put a newsletter out every month. The decision will be made at deadline time. Like everybody else, we have other things going on, BUT I feel it is important that a newsletter be put out there each month, if nothing else to maintain our club chapter with C O R S A.

Sometimes I wonder if anybody reads newsletter. I can tell most often by questions asked at meetings. For the time being, Rita is not able to help. Also it is harder to get to shows now. The Rampy is registered for the Jordan fall festival. I hope if you plan on showing your car, you will get to the site EARLY. It is hard or impossible to hold that wonderful spot. Early needs to be 7AM. The bonus of that spot is there is space to set the tents and tables up. Not many other spots near food and toilets with that feature. We have always had a good time at Jordan, and hope Covid does not totally ruin it.

Out in the shop, I finally took the time (2 days) to fight with the rebuilt vent window install. 2 screws (the same one on eacg side) were rusted in place so bad, I almost had to damage the doors to get them out. I finally got them out OK, and the rest of the install went OK. So that was practice for Phil's van. But of course special nut plates and other small parts were missing. So I spent time looking thru my stuff and only missing one window mount part. This truck has been one missing part after another, and other frustrating issues. I am also wiring in a 4way flasher switch. from late harness to early column and switch which is a real pain. After that . I will install the Spyder dash and get things running (I hope!).


I would like to get the club display motor project going when one the others leaves here. At some point I am going to need help lifting heavy objects and putting things together.. I want to remove the motor from the trailer and drain the oil for now to get it out of the way. Then I think the 64 Turbo motor is very rebuild able with minor expense with what I have here. It looks like everything for that motor is there. A lot of cleaning and painting and it should become an eye catcher at shows. I hope to see some interest in this project sometime this fall and Winter. My problem is I am no longer able to do much heavy lifting! I need help if this project is to move forward...probably sometime this winter.

Also please send pictures of interest to the club website when you can. Let the rest of the Corvair world know what's going on here. You must be doing something to or with your vehicles? Let us know what you are doing.

That's it for now From Tim in Memphis (NY).

http://cnycorvair.com/Little_Corvair_Shop.php

(Thanks to webmaster Jim Smith)





2021 Jordan Fall Festival Car, Bike & Truck Show | September 19th

Pre-Registration - \$10 (Postmarked before September 1st) Day of Show Registration - \$15

Show officially starts at 9 a.m. Cars that wish to be considered for trophies need to be on the grounds <u>before</u> noon. Trophy presentation at 3 p.m. for categories that include farthest entry, oldest, most unique, Mayor's choice, Director's choice & other special awards.


**No overnight parking **Gates will open for show cars at 7 a.m. **Early Birds NOT permitted ** We encourage you to pre-register to ensure you receive a commemorative magnet and save time on the day of the event. All proceeds benefit the Jordan Community Council

Wanner of Ladubty 1 release the Jordan Fall Festival Community Council Inc of all hability and damages form and cause what-so-ever

Name:		
Address:		REGISTRATION CARD ALONG WITH PAYMENT TO:
City:	State : Xip:	JORDAN FALL
Cell Phone Number:		F.U. DUA 302
E-Mail Address		JORDAN, NY 13080
Show Car Info;		

IF WE WANT TO REMAIN TOGETHER AS A GROUP AND KEEP THIS LOCATION WE MUST GET THERE EARLY! *EARLY IS 7AM* or very close to it I am sure there will be a long waiting line this year so please be patient.






Activities that involve low risk for contracting Coronavirus (COVID-19). #CorvairVagabond

- * Hang out with your Corvair
- * Drive your Corvair
- * Eat a homemade taco in the driver's seat of Corvair
- * Tell your Corvair you love her.
- * Study Pathophysiology in Corvair

 Tell Corvair you have all kinds of parts waiting for her

- * Work on Corvair
- * Remind your Corvair she's a good Corvair
- * Sit on a chair and look at your Corvair
- * Vacuum Corvair
- * Wash Corvair
- * Dry Corvair
- * Buff Corvair
- * Shine the chrome on Corvair
- * Clean oil stains off the driveway from your Corvair
- * Tell Corvair jokes about Ralph Nader
- * Send pictures of your Corvair to cheer up pec
- Fix that tail light that never really worked on Corvair
- * Listen to motor hummmmmmmmm with Corvair.

FROM FACEBOOK Thanks to Amy for that one



WE WISH TO THANK ALL THE SPONSORS AND SUPPORT-ERS OF OUR CLUB AND THE RECALL. WITHOUT THE HELP THEY PROVIDE WE COULD NOT DO IT, PLUS THE WORDS "CORVAIR PARTS AND SERVICES" WOULD BE HISTORY..

Clark's Corvair Parts[®]

Our catalog lists over 15,000 parts for your Corvair. We carry engine parts, body panels, upholstery and much more! There are 1,000's of reproduced items available, pages of technical information and lots of other helpful hints.

Check us out at <u>www.corvair.com</u> or call today to order a copy of our printed catalog. You will quickly see why we are the world's largest supplier of parts and all your other Corvair needs. Clark's - More than Parts!

Clark's Corvair Parts[®] 400 Mohawk Trail, Shelburne Falls, MA 01370 (413)625-9776 <u>www.corvair.com</u> email: <u>clarks@corvair.com</u>







Jamesville, NY 13078 P.O. Box 616 Gloria Fear Central New York Corvair Club



Please remit form and dues (\$25.00) to:

FORM.

PLEASE FEEL FREE TO ADD ANY COMMENTS TO THIS CENTRAL NEW YORK CORVAIR CLUB WELCOMES YOU.

> ΗΟΨ ΜΑΝΥ CORVAIRS TO YOU OWN? **ARE YOU A MEMBER OF CORSA?**

N PLEASE JOIN NOW! Ask us for details

PARTS? Y

.gnitoom txon at 315-492-9553. We hope to see you at the information please call Kevin or Gloria Fear group and wives are always invited. For more members and new ideas. We are a very social every once in a while. We would like new meeting once a month. We have tech sessions an outing every month and a business Corvair Club. We are a fun group! We have Corvair Fans come join the Central New York SO NIOL

ALE	TELEPHONE:	E-MAIL:	
	CITY:	STATS	:912
1	STREET ADDRESS:		
101	:3MAME:		

C.N.Y.C.C. MEMBERSHIP

www.cnycorvair.com



1940 JAMESVILLE, VY 13078 PO BOX 616 CENTRAL NY CORVAIR CLUB INC